



CONTENT

- 01. PROJECT SUMMARY
- 02. DATES
- 03. DAILY ORGANISATION
- 04. PARTICIPANTS
- 05. TRAVEL
- 06. TRAVEL COST
- 07. REIMBURSEMENTS
- 08. FACILITY
- 09. WHAT TO BRING
- 10. CONTACT US





PROJECT SUMARY

This training will help participants to understand the value and potential of graphic facilitation in making their current and future activities more attractive and accessible to local youth. Participants will familiarize themselves and better understand different youth work approaches, and they will be prepared to introduce visual approaches to their youth work. This project will not only lead to an improvement of participants' graphic facilitation skills but will also change participants' way of thinking and make them self-confident in communication and coaching other people. It will expand participants' ability to turn ideas into actions. It involves creativity, innovation, and risk-taking, as well as the ability to plan and manage projects in order to achieve objectives. The participants are going to be aware of the context of their work and they will be able to seize the opportunities that arise.













DAILY ORGANISATION

08 - 15/10/2022





















Some of the evenings will be intercultural nights. You are more than welcome to bring anything that represents your country the best.







AUSTRIA



There will be 28 youth workers on board



POLAND





TRAVEL

08 - 15/10/2022

≥ Departure ↑



HOW TO GET TO SLOVAKIA

VIENNA AIRPORT

Coming to Vienna airport is the best and easiest way. Although Bratislava is your final destination, Vienna airport has much more international connections. The airport is just one hour from Bratislava and the buses to Bratislava - Slovakia are going frequently.

Taxi will not be reimbursed



BRATISLAVA AIRPORT

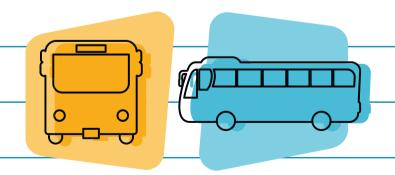
Bratislava airport is located close to the city center. From airport to the city center you can use public transport.

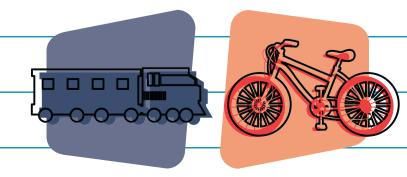
HOW TO REACH THE VENUE

We will reach the venue all together from Bratislava by private bus. More information about the pick-up time and meeting point will be provided later.



For public transport use imhd.sk: https://imhd.sk/ba/public-transport







According to ERASMUS+ program rules, we will reimburse the travel costs on the basis of most economic options (second class, railway tickets etc.)





Travel budget is calculated according to distance calculator - https://erasmus-plus.ec.europa.eu/resources-and-tools/distance-calculator budget per budget per country country participant participant **NORTH** 275 € 275 € LITHUANIA MACEDONIA **TRAVEL COSTS** SPAIN **TURKEY** 275 € 360€ 275 € SLOVAKIA **GREECE** 23 € **AUSTRIA** NOTICE 210 € 210 € **POLAND** From each participant's budget, approximately

30 € will be deducted for the bus to and from the venue.


All travel proposals need to be sent to the hosting organization till the 8th of September on oz.student.era@gmail.com

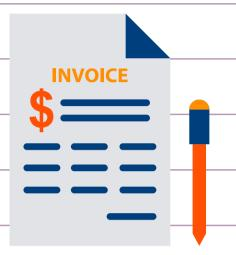




TICKETS

INVOICES & CONFIRMATIONS





REIMBURSMENTS

08 - 15/10/2022

Each participant needs to keep all the tickets and boarding passes for reimbursements - online, and if you will get any paper tickets - keep them and make a picture of them.

We need all invoices and emails confirming the purchase of any kind of tickets, test, visa, etc. Keep everything in pdfs online.



RYANAIR



Keep in mind that Ryanair boarding passes will not be visible on the app/web after the flight. We need a whole boarding pass - not just a screenshot. Please download all the boarding passes and tickets in pdf before the flight.

FOR REIMBURSEMENTS WE NEED

According to Erasmus+ rules, we must keep all the invoices, flight tickets, boarding passes for correct financial reporting of the activities. You need to attend to all the activities of the training course to get the refund.













TESÁRE

During the project, we will stay in the amazing sports area Tesare. Around the venue, there are many sports fields, grass areas, and chill areas.

website: https://www.relaxtesare.sk/

The venue is surrounded by amazing nature. Each room has its own bathroom. Participants will be divided into rooms of 3 by gender.






PERSONAL DOCUMENTS




CURRENCY

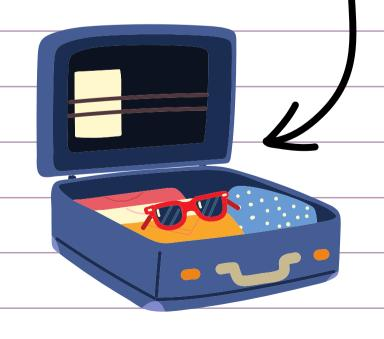
PASSPORTS



INSURANCE



WHAT TO BRING



To enter Slovakia, you need a valid identity document (passport or identity card).

If you need a Visa, make sure you apply for it as soon as possible - it can take a long time. If you need an invitation or confirmation letter from StudentERA please let us know by mail on oz.student.era@gmail.com

VISA

As a member of the European Union,
Slovakia has agreements for the
recognition of insurance systems.
Please bring this card with you.
Organizations from Turkey and North
Macedonia must ensure that their
participants have issued
appropriate medical insurance valid
on the dates of the training course
and travel days. Additionally, travel
insurance is a must for
all participants.

Travel insurance will not be reimbursed.

The currency in Slovakia is the euro. It's always good to have some cash near you. Please change money before coming to Slovakia.





WHAT TO PACK



WARMER CLOTHES








HYGIENE & MEDICAMENTS



PLUGS



WHAT TO PACK



October in Slovakia is a colder month. Please pack warm clothes and a waterproof jacket.

Before traveling check:
https://www.accuweather.com/en/sk/tesare/1263009/weather-forecast/1263009

Please bring all your necessary electronics.

Please bring your own hygiene and medicaments. Towels and hairdryers will not be provided.

DON'T FORGET



Plugs in Slovakia are the most common in Europe. They are:
V230 - 50Hz







WHY SLOVAKIA

08 - 15/10/2022



BRATISLAVA

Bratislava is an amazing historical city. Despite soviet history, Bratislava was a crown city for old Austrian kings. In Bratislava, you can see 2 castles, many cathedrals, one of the nicest art galleries on a separate island and so much more. Don't forget to taste national cuisine and especially - "halušky".













CONTACT US

oz.student.era@gmail.com



